MAJOR PRO-C

<u>screenint</u>.



MAJOR PRO-C is a range of motorized screens suitable to cover dimensions from 500 cm. up to 700 cm. of width. These screens are mainly used in large environments like meeting rooms, universities, small theatres, hotels. Very reliable screens are supplied with a white aluminium cabinet suitable to fit different aesthetic situations.

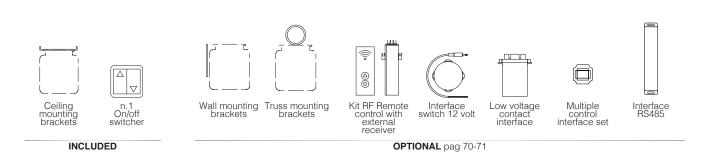
Available in 4:3, 16:9 and 16:10 ratios or **bespoke sizes**.





Truss mounting brackets (optional - for details see p. 72)

False ceiling trim kit (optional - for details see p. 54)



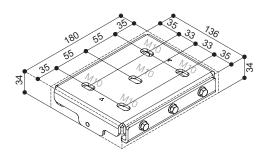
ENGINEERED LIKE NO OTHER SCREEN IN THE WORLD www.screenint.com



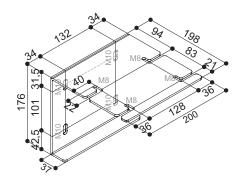


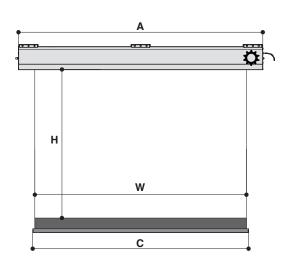
MAJOR PRO-C

CEILING MOUNTING BRACKET



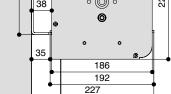
WALL MOUNTING BRACKET (optional)





30 0 142 30 0 237 215 ° 🔘 0 186 192 WALL MOUNTING 198 0 175 0 221 o 🔘 o 38

CEILING MOUNTING



TECHNICAL SPECIFICATIONS

Silent motor system provides a smooth and quiet operation 40 Nm

· Power:

- · Speed: 17 rpm 230V / 50 Hz · Power supply:
- · Consumption: 322 W · Certification: IMQ

c	OF ROLLING UP/DOWN					
	H (cm)	Sec.				
	375	30				
	450	36				
	525	42				

- Strong steel and aluminium construction
- Aluminium housing with multiple fixing points, using sliding brackets for a variety of installation options
- Black dowel bar: height 35 mm. depth 20 mm.
- Standard black bottom border of 10 cm.
- Housing painted with white epoxy powders (RAL 9010)
- Ceiling mounting brackets included
 - n. 3 for Major Pro-C 500 cm. and 600 cm. of width
 - n. 4 for Major Pro-C 700 cm. of width
- On/Off switcher included
- Power cable located at the right side of the screen housing seen from the front
- Flame retardant projection surfaces
- Side black borders of 5 cm. (optional)
- Black top drop (optional)
- Wall mounting brackets (optional)
- Screen housing available in different colours (optional)

DIMENSIONS measures in cm				PROJECTION CLOTHS				
4:3 Ratio Viewing area (WxH)	16:10 Ratio Viewing area (WxH)	16:9 Ratio Viewing area (WxH)	Overall dimensions A - C	Approx. net weight (Kg)	Front projection surfaces	Gain	Rear projection surfaces ** <u>no black borders</u> **	Gain
500 x 375	500 x 313	500 x 281	520 - 505	89	White	1.2	Rear Plus	1.1
600 x 450	600 x 375	600 x 337	620 - 605	106	Matte White	1.2	Front Rear	0.9
700 x 525	700 x 437	700 x 394	720 - 705	124	Pure KS	1.1		
					Pure Matte KS	1.1		
					Microholes	1.0		
					Green Screen			

Warranty: 5 years on the motor - 24 months on the other components



ENGINEERED LIKE NO OTHER SCREEN IN THE WORLD www.screenint.com